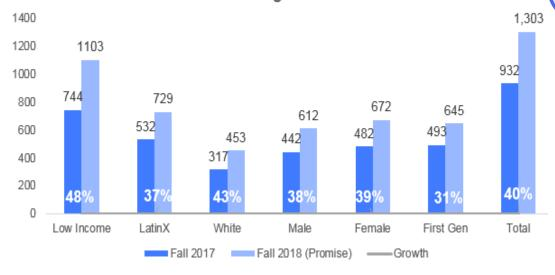
Institutional Effectiveness Newsletter

Vol. 2 | Issue 6 | January 2019

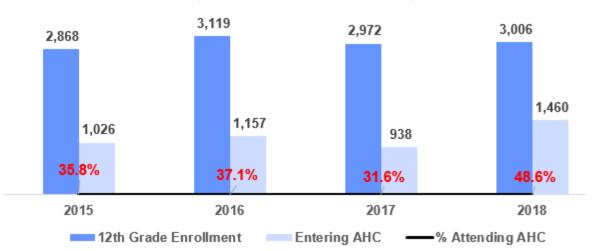
Hancock Promise Data

In a previous newsletter we shared information about the enrollment impact of the Promise program. In this publication we will share more detailed information. Regarding enrollment, the chart below shows that overall enrollment increased by 40%, with a 48% increase among low-income students. The going rate among local high school graduates rose from between 32 to 37% over the prior three years to 49% in fall 2018.

Enrollment of High School Students



Enrollment at AHC by Top Feeder High Schools in District (Public, Charter and Continuation)



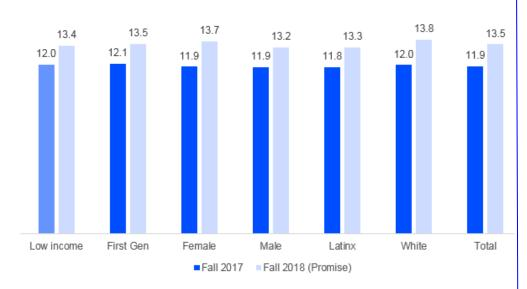
In This Issue:

- AHC Promise Data
- Spring 2019 all staff survey
- SLOs & eLumen PD webinars

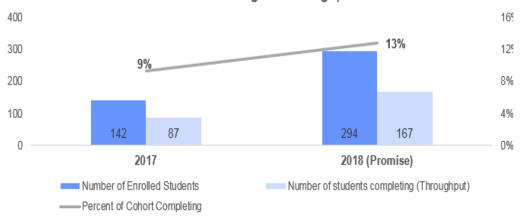
Do you have a particular topic you would like featured in Data Sizzle? Let us know!

The cohort of fall 2018 Promise students across the board attempted (and completed) more credit units than the prior year cohort of in-coming high school graduates. Additionally, there was an increase in the number of students attempting and completing both **transfer level** math and English, with an increase from 9% to 13% of the cohort completing math and English.

Units Attempted



Math and English Throughput



Spring 2019 All Staff Day survey

Quick Taste

With all the innovations happening on campus, it's easy to pat ourselves on the collective back and say we are engaging in various 'waves of the future'. However, when it comes to disseminating college information campus-wide, our preferences seem to be with good old fashion email.

One of the questions on the recent spring 2019 All Staff Day survey asked respondents to rank how they would like to receive information (scale 1-8). 'Email' was the overwhelming favorite, with over 50% ranking it #1 and over 80% ranking it in the top 3. The other two spots in the overall top 3 were 'Newsletter-News2Know' (58% in top 3) and 'President's newsletter' (52% in top 3) respectively. Coming in a painful last place was the delivery method of 'audio podcast' with 68% ranking it in spot 7 or 8 followed closely by 'Twitter/Facebook' with 52% ranking it in spot 7 or 8.

Contact Us

Institutional Effectiveness
Bldg. A-400
Webpage

<u>Data Request Form</u> (805)922-6966 ext.3045

SLOs & eLumen PD Webinars

How to Write an Outcome

2/12/19, 12-1 pm

Creating Rubrics

• 2/26/19, 12-1 pm

Practical Practices & Logistics to Assessment

3/12/19, 12-1 pm

Keeping the Momentum Going

3/26/19, 12-1 pm

All webinars can be joined by clicking: https://cccconfer.zoom.us/j/9342896516